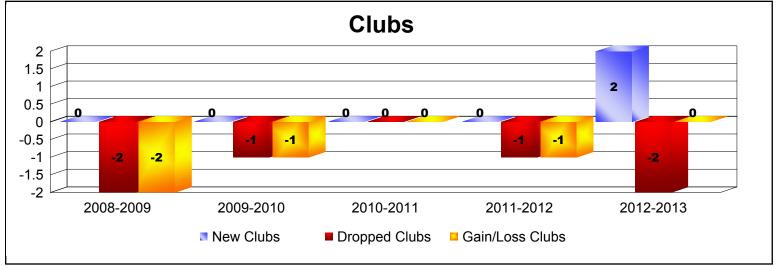
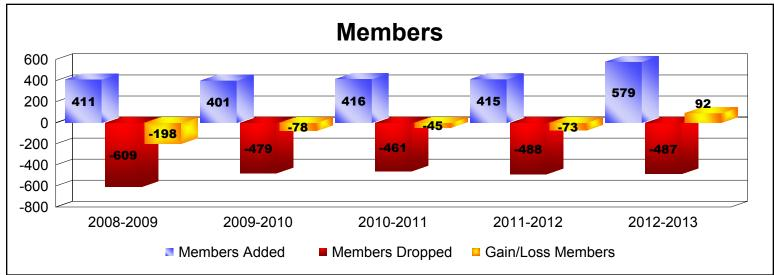
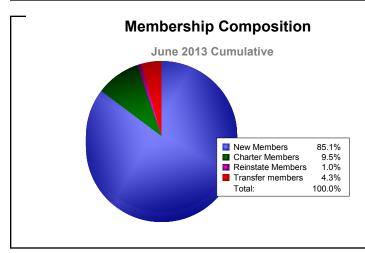
District 337 A

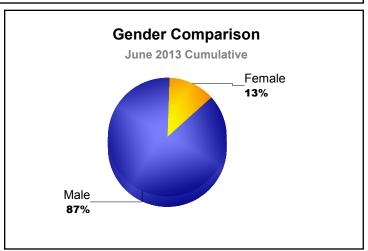
As of June 2013 Cumulative

Year	New Clubs	Dropped Clubs	Gain/ Loss Clubs	New Members	Charter Members	Reinstate Members	Transfer Members	Total Member Added	Total Members Dropped	Gain/ Loss Members
2008-2009	0	-2	-2	389	0	3	19	411	-609	-198
2009-2010	0	-1	-1	379	0	5	17	401	-479	-78
2010-2011	0	0	0	413	0	2	1	416	-461	-45
2011-2012	0	-1	-1	396	0	11	8	415	-488	-73
2012-2013	2	-2	0	493	55	6	25	579	-487	92
Average	0	-1	-1	414	11	5	14	444	-505	-60









MBR0065 Page 1 of 1 9/12/2013 11:20:10AM